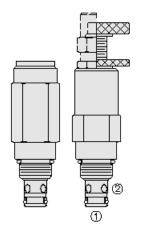


Overview



Description

RV08-20X is a screw in, cartridge style, direct acting, poppet type, hydraulic relief valve intended for lower flow circuits requiring low internal leakage.

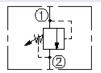
Operation

RV08-20X blocks flow from port 1 to port 2 until sufficient pressure is present at port 1 to force the spring opposed poppet off its seat.

Features

- · Adjustments cannot be backed out of the valve.
- Variety of pressure adjustment options including non-adjustable factory preset.
- · Adjustments options A, B, and C: positive stops prevent springs from going solid.
- o Optional spring ranges to 248 bar (3600 psi).
- · Rapid response to pressure changes.
- Optional bi-directional pressure (requires bi-directional pressure seal option).
- · Compact size.

Symbol



Notes

Supersession: Existing and new applications.

RVD58-20 Is our best-in-class relief valve and can functionally replace this valve in most applications. We strongly encourage you to consider this newer alternative. Considerations:.

- Comparable pressure and flow ratings
- · Comparable response rate
- Better pressure rise characteristics
- Smaller size
- No dynamic seal
- Competitive cost
- VC08-2B cavity variation is required. Some manifolds may allow drop-in replacement.
- · Assistance is available to evaluate your application

Ratings

Pressure Ratings

Pressure rating 275.8 bar (4000 psi) 482.6 bar (7000 psi) 896.3 bar (13000 psi) Burst pressure Relief pressure defined Pressure evident at 0.95 lpm (0.25 gpm) Nominal 80% of crack Reseat pressure

Flow Ratings

22.7 lpm (6 gpm) - Note: At max pressure Flow rating

0.25 ml/min (5 drops/min) - Note: Max to 75% of nominal setting Maximum internal leakage

Temperature Ratings

-40 to 100 °C (-40 to 212 °F) - Note: With buna N seals Operating fluid temperature -26 to 204 °C (-15 to 400 °F) - Note: With fluorocarbon seals -54 to 107 °C (-65 to 225 °F) - Note: With urethane seals with polyurethane

-40 to 70 °C (-40 to 160 °F) Storage temperature

-40 to 70 °C (-40 to 160 °F) Ambient temperature

Operating Parameters

Mineral based or synthetic with lubricating properties Fluids

7.4 to 420 cSt Fluid viscosity range

Maximum operating contamination 18/16/13 per ISO 4406

level

RV08-20 24OCT2023 16:49 hydraforce.com





Properties

Unit weight

0.17 kg (0.37 lb)

0.19 kg (0.42 lb)

0.22 kg (0.47 lb)

0.16 kg (0.35 lb)

- Note: A

Note: B

Note: C l

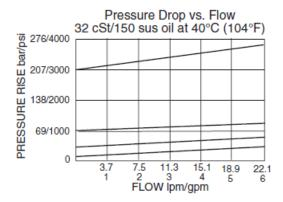
Note: F h

141 cm² (21.9 in²)

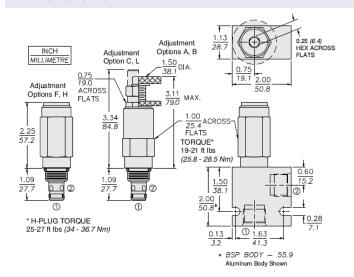
- Note: A b c

Internal wetted surface area 141 cm² (21.9 in²) - Note: A b c l 166 cm² (25.7 in²) - Note: F h

Performance



Dimensions



Installation Specifications

Cavity VC08-2

Cartridge installation torque 25.8 to 28.5 N-m (19 to 21 ft-lb)

Maximum allowable torque 40.7 N-m (30 ft-lb)

H style plug torque 10.8 to 13.6 N-m (8 to 10 ft-lb) - Note: N V P U

34 N-m (25 ft-lb) - **Note:** NC VC PC max

Orientation restriction None

Accessories

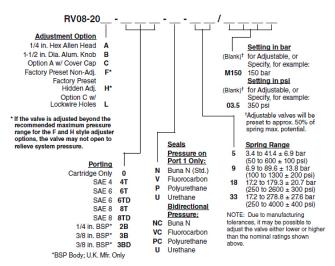
Seal kit SK08-2X-B - Note: X=seal option SK08-2X-M - Note: X=seal option

SK08-2U-O - Note: X=seal option

Order Code

hydraforce.com 240CT2023 16:49 RV08-20





Model Options

RV08-20F-H-J-R/S

F Adjustment Option

CODE	DESCRIPTION
Α	1/4" Hex Allen Head
В	1-1/2" Diameter Aluminum Knob with Aluminum Lock Knob
С	1/4" Hex Allen Head with Cover Cap
F	Factory Preset Non-Adjustable
Н	Factory Preset Hidden Adjustment
L	1/4" Hex Allen Head with Cover Cap and Lockwire Holes

H Line Body

CODE	DESCRIPTION
0	No Body
4T	Aluminum SAE 4
6T	Aluminum SAE 6
8T	Aluminum SAE 8
6TD	Ductile Iron SAE 6
8TD	Ductile Iron SAE 8
2B	Aluminum BSPP 1/4" (2)
3B	Aluminum BSPP 3/8" (3)
3BD	Ductile Iron BSPP 3/8" (3)

J Seal

CODE	DESCRIPTION
N	Buna-N
NC	Buna-N for Crossover Applications
V	Fluorocarbon
VC	Fluorocarbon for Crossover Applications
Р	Polyurethane
PC	Polyurethane for Crossover Applications
U	PPDI Urethane

R Spring

RELIEF VALVE CARTRIDGE DIRECT ACTING POPPET TYPE



CODE	DESCRIPTION
05	3.4 to 34.5 bar (50 to 500 psi) Spring Range
09	6.9 to 75.8 bar (100 to 1300 psi) Spring Range
18	17.2 to 158.6 bar (250 to 2300 psi) Spring Range
33	17.2 to 251.2 bar (250 to 3600 psi) Spring Range

S Setting

CODE	DESCRIPTION
MXXX	Spring Setting in XXX bar
XX	Spring Setting in XX psi (x 100)

hydraforce.com 240CT2023 16:49 RV08-20