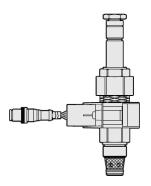


Overview



Symbol

Description

A solenoid-operated, 2 port, normally closed, poppet-type, screw-in hydraulic cartridge valve, designed to function as a load holding or blocking valve in applications requiring low internal leakage.

Operation

When de-energized, the SV10-P20AX acts as a check valve, allowing flow to pass from port 1 to port 2, while blocking flow in the reverse direction. When energized, the poppet lifts to the port 2 to port 1 flow path. in this mode, flow from 1 to 2 is severely restricted.

- Integral position sensor indicates when valve is shifted.
- · Continuous-duty rated coil.
- Hardened seat for long life and low leakage.
- · Optional coil voltages and terminations.
- · Efficient wet-armature construction.
- · Cartridges are voltage interchangeable.
- · Waterproof E-Coils rated up to IP69K.
- · Unitized, molded coil design.
- 960 hour salt-spray rated solenoid tubes and coils.

Ratings

Pressure Ratings

207 bar (3000 psi) Pressure rating 345 bar (5000 psi) Proof pressure Burst pressure 827 bar (12,000 psi)

Flow Ratings

56.8 lpm (15 gpm) Flow rating

Maximum internal leakage 5 drops/min - Note: With 207 bar (3000 psi)

0.3 lpm (0.07 gpm) - **Note:** Typical flow (leakage) in transition at 207 bar (3000 psi). (see "Flow vs % Valve Shift" graph for flow in transition from valve

close to valve open).

Other Ratings

10.2 Vdc - Note: 12 Vdc coil Minimum pull-in voltage

- Note: Pull-in. Response times measured per NFPA/T3.5.30-2008 Response

*Inlet pressure at port 2 is 207 bar (3000 psi) *Valve oriented vertically (2-1)

and purged of air

53 ms - Note: Drop-out. Response times measured per NFPA/T3.5.30-2008 *Inlet pressure at port 2 is 207 bar (3000 psi) *Valve oriented vertically and

purged of air

Temperature Ratings

-40 to 100 °C (-40 to 212 °F) - Note: With buna N seals Operating fluid temperature - Note: With fluorocarbon seals *See Position

-26 to 204 °C (-15 to 400 °F) sensor operating temperature*

sensor operating temperature*

-54 to 107 °C (-65 to 225 °F) - Note: With urethane seals *See Position

-40 to 70 °C (-40 to 160 °F) Storage temperature -40 to 70 °C (-40 to 160 °F) Ambient temperature

-40 to 110 °C (-40 to 230 °F) - Note: Sensor element operating temperature Position sensor operating

limits the operating temperature of the entire assembly temperature

Operating Parameters

Mineral based or synthetic hydraulic fluid with lubricating properties Fluids

7.4 to 420 cSt Fluid viscosity range

Maximum operating contamination 20/18/14 per ISO 4406

level

SV10-P20A 24OCT2023 16:46 hydraforce.com



Position Sensor Specifications

Electrical Parameters

Supply voltage 9 to 32 Vdc - Note: Vcc

Output voltage with target present Vcc

Output clamp current 40 to 65 mA - Note: For Vcc up to 32 Vdc

Ratings

ESD ±8 kV - Note: Air discharge

EMI 30 V/m - Note: From 400 MHz to 2 GHz

IP rating IP67

Vibration 10 G - Note: 10 to 2000 Hz sinosudial Mechanical shock 50 G - Note: 11 ms, half-wave sinosudial

Position sensor operating -40 to 110 °C (-40 to 230 °F) - Note: Sensor element operating temperature

limits the operating temperature of the entire assembly

temperature

Properties

Connector Deutsch DT04-4P - Note: Option N3 (dual output)

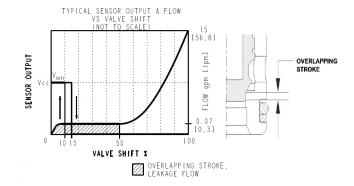
M12 - Note: Option M3 (dual output)

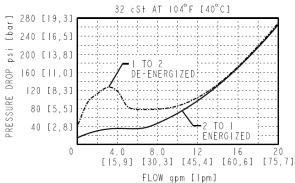
Properties

Unit weight 0.49 kg (1.07 lb) - Note: Cartridge

Internal wetted surface area 220 cm² (34.2 in²)

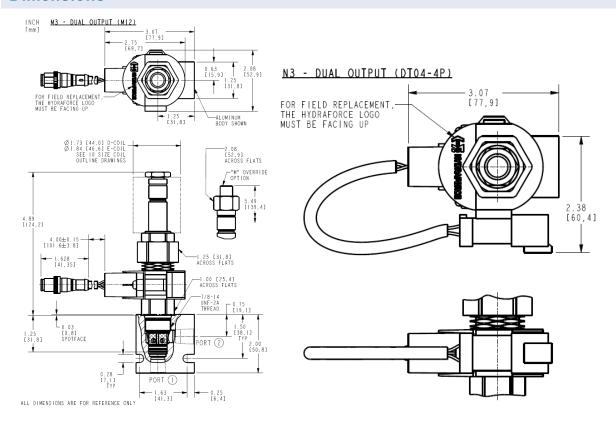
Performance





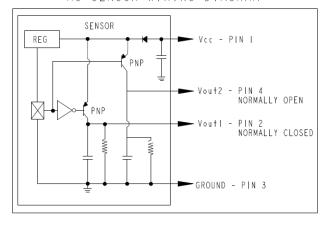


Dimensions

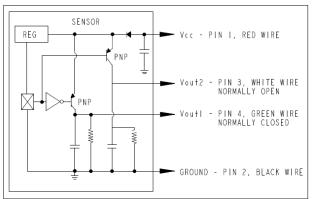


Wiring Diagrams

M3 SENSOR WIRING DIAGRAM



N3 SENSOR WIRING DIAGRAM



Installation Specifications

Cavity VC10-2

Cartridge installation torque 32.5 to 35.3 N-m (24 to 26 ft-lb)
Coil nut torque 6.8 to 9.5 N-m (5 to 7 ft-lb)

Orientation restriction None

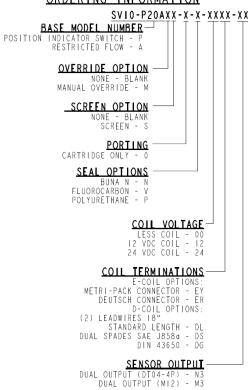
Accessories

Seal kit SK10-2X-T - Note: X = Seal option

Order Code



ORDERING INFORMATION



Model Options

SV10-P20AEG-H-J-L-M

E Manual Override

CODE	DESCRIPTION
BLANK	NONE
М	Two Position Override, Red Knurled Knob

G Screen

CODE	DESCRIPTION
S	100 Mesh Screen

H Line Body

CODE	DESCRIPTION
0	No Body
6T	Aluminum SAE 6
8T	Aluminum SAE 8
6TD	Ductile Iron SAE 6
8TD	Ductile Iron SAE 8
2B	Aluminum BSPP 1/4" (2)
3B	Aluminum BSPP 3/8" (3)
4B	Aluminum BSPP 1/2" (4)
4BD	Ductile Iron BSPP 1/2" (4)

J Seal

CODE	DESCRIPTION
N	Buna-N
V	Fluorocarbon
Р	Polyurethane

SOLENOID CARTRIDGE VALVE POPPET, 2 PORT, NORMALLY CLOSED WITH INTEGRAL POSITION SENSOR



CODE DESCRIPTION

U PPDI Urethane

L Coil

L Coll	
CODE	DESCRIPTION
0	No Coil
10DG	10 VDC, D-Coil, DIN 43650
10DL	10 VDC, D-Coil, Dual Lead Wires
10DR/D	10 VDC, D-Coil, Deutsch with Diode
10DS	10 VDC, D-Coil, Dual Spade
10EL	10 VDC, E-Coil, Dual Lead Wires
10ER	10 VDC, E-Coil, Deutsch
10ER/Z	10 VDC, E-Coil, Deutsch with Zener Diode
12DG	12 VDC, D-Coil, DIN 43650
12DL	12 VDC, D-Coil, Dual Lead Wires, 18 inches long
12DL/36	12 VDC, D-Coil, Dual Lead Wires, 36 inches long
12DL/W	12 VDC, D-Coil, Dual Lead Wires with Weatherpak
12DL/W/D	12 VDC, D-Coil, Dual Lead Wires with Weatherpak with Diode
12DR	12 VDC, D-Coil, Deutsch
12DR/D	12 VDC, D-Coil, Deutsch with Diode
12DR/Z	12 VDC, D-Coil, Deutsch with Zener Diode
12DS	12 VDC, D-Coil, Dual Spade
12EG	12 VDC, E-Coil, DIN 43650
12EJ	12 VDC, E-Coil, AMP Jr.
12EL	12 VDC, E-Coil, Dual Lead Wires, 18 inches long
12EL/36	12 VDC, E-Coil, Dual Lead Wires, 36 inches long
12EL/W/Z	12 VDC, E-Coil, Dual Lead Wires with WeatherPak and Zener Diode
12EL/Z	12 VDC, E-Coil, Dual Lead Wires with Zener Diode
12ER	12 VDC, E-Coil, Deutsch
12ER/Z	12 VDC, E-Coil, Deutsch with Zener Diode
12EY	12 VDC, E-Coil, Metri-Pack 150
12EY/Z	12 VDC, E-Coil, Metri-Pack 150 with Zener Diode
20DR/D	20 VDC, D-Coil, Deutsch with Diode
20DS	20 VDC, D-Coil, Dual Spade
20ER	20 VDC, E-Coil, Deutsch
24AG	24 VDC, D-Coil, DIN 43650
24AP	24 VDC, D-Coil, 1/2" Conduit and Dual Lead Wires
24DG	24 VDC, D-Coil, DIN 43650
24DL	24 VDC, D-Coil, Dual Lead Wires
24DL/W	24 VDC, D-Coil, Dual Lead Wires with Weatherpak
24DL/W/D	24 VDC, D-Coil, Dual Lead Wires with Weatherpak with Diode
24DP	24 VDC, D-Coil, 1/2" Conduit and Dual Lead Wires
24DR	24 VDC, D-Coil, Deutsch
24DR/D	24 VDC, D-Coil, Deutsch with Diode

SOLENOID CARTRIDGE VALVE POPPET, 2 PORT, NORMALLY CLOSED WITH INTEGRAL POSITION SENSOR



CODE	DESCRIPTION
24DS	24 VDC, D-Coil, Dual Spade
24EG	24 VDC, E-Coil, DIN 43650
24EJ	24 VDC, E-Coil, AMP Jr.
24EL	24 VDC, E-Coil, Dual Lead Wires, 18 inches long
24EL/36	24 VDC, E-Coil, Dual Lead Wires, 36 inches long
24EL/W/Z	24 VDC, E-Coil, Dual Lead Wires with WeatherPak and Zener Diode
24ER	24 VDC, E-Coil, Deutsch
24ER/Z	24 VDC, E-Coil, Deutsch with Zener Diode
24EY	24 VDC, E-Coil, Metri-Pack 150
24EY/Z	24 VDC, E-Coil, Metri-Pack 150 with Zener Diode
36DS	36 VDC, D-Coil, Dual Spade
115AG	115 VAC, D-Coil, DIN 43650
115AP	115 VAC, D-Coil, 1/2" Conduit and Dual Lead Wires
230AG	230 VAC, D-Coil, DIN 43650
230AP	230 VAC, D-Coil, 1/2" Conduit and Dual Lead Wires

M Position Sensor Termination

CODE	DESCRIPTION
BLANK	No Position Sensor
МЗ	Neutral Sense, M12-4P, Dual Output NC/NO
N3	Neutral Sense, DT04-4P, Dual Output NC/NO