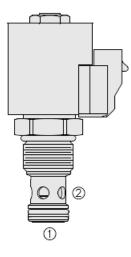
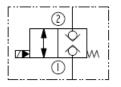


Overview



Symbol



Description

The HSV12-28X is a high pressure 2-way, piloted, poppet-type, normally closed, bidirectional, screw-in hydraulic cartridge valve designed to function as a load holding or blocking valve in applications requiring low internal leakage bi-directionally.

<u>Operation</u>

When energized, the HSV12-28X allows flow in both directions. When de-energized, the valve blocks flow in both directions.

Manual Override Operation

For normal operation (de-energized) the manual override pin must be seated in the lower detent groove. To shift the valve manually, the operator pushes down on the knob and rotates 180 degrees in either direction. When the manual override is actuated, increased flow CAN be achieved by pulling on the knob.

note: the manual override feature is intended for emergency use, not for continuous-duty operation.

Features

- Continuous-duty rated coil.
- Hardened seat for long life and low leakage.
- Optional coil voltages and terminations.
- Efficient wet-armature construction.
- Cartridges are voltage interchangeable.
- Unitized, molded coil design.
- Manual override option.
- Optional waterproof E-Coils rated up to IP69K.
- Cost-effective cavity.
- 960 hour salt-spray rated solenoid tubes and coils.
- All HyPerformance products are tested to NFPA specification T2.6.1 and are tested at a verification level of 90% and an assurance of 99%.

Ratings

<u>Pressure Ratings</u>	
Pressure rating	350 bar (5075 psi) 420 bar (6090 psi) - Note: 10% cycle life
Proof pressure	690 bar (10000 psi)
Burst pressure	1380 bar (20000 psi)
Flow Ratings	
Flow rating	113.6 lpm (30 gpm)
Maximum internal leakage	7 drops/min • Note: With at port 2 350 bar (5075 psi)
<u>Other Ratings</u>	
Cycle life	One million cycles
<u>Temperature Ratings</u>	
Operating fluid temperature	-40 to 100 °C (-40 to 212 °F) -26 to 204 °C (-15 to 400 °F) -54 to 107 °C (-65 to 225 °F) - Note: With buna N seals - Note: With fluorocarbon seals - Note: With urethane seals
Storage temperature	-40 to 70 °C (-40 to 160 °F)
A	-40 to 90 °C (-40 to 194 °F)
Ambient temperature	-40 (0 90 °C (-40 (0 194 1)

Operating Parameters

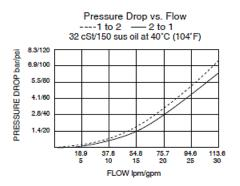
FluidsMineral based or synthetic hydraulic fluid with lubricating propertiesFluid viscosity range7.4 to 420 cStMaximum operating contamination18/16/13 per ISO 4406level18/16/13 per ISO 4406



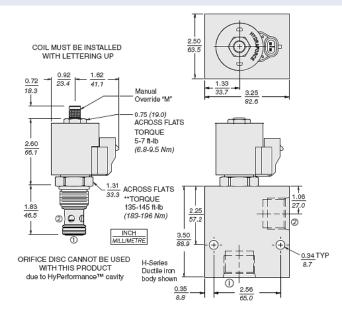
Properties

Unit weight	0.28 kg (0.61 lb)	- Note: Without coil and nut
Internal wetted surface area	183 cm² (28.4 in²)	- Note: HSV12-28
	188 cm ² (29.1 in ²)	- Note: HSV12-28M

Performance



Dimensions



Installation Specifications

Orientation restriction

Cavity	HVC12-	
Cartridge installation torque	183 to 1	

-2

196 N-m (135 to 145 ft-lb) 122 to 136 N-m (90 to 100 ft-lb) None

- Note: Steel/ductile iron cavity - Note: Aluminum cavity

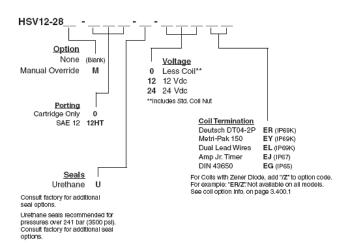
Accessories SK12-2N-M Seal kit

SK12-2V-M SK12-2U-O

- Note: Buna N - Note: Fluorocarbon - Note: Urethane

Order Code





Model Options

HSV12-A28AE-H-J-L-M

A Position Sensor Option

CODE	DESCRIPTION
28	Standard
P28A	Position Indicator Switch with Resticted Flow

E Manual Override

CODE	DESCRIPTION
BLANK	NONE
М	Two Position Override, Red Knurled Knob

H Line Body

CODE	DESCRIPTION
0	No Body
12HT	Ductile Iron SAE 12

J Seal

CODE	DESCRIPTION
Ν	Buna-N
V	Fluorocarbon
U	PPDI Urethane

L Coil

CODE	DESCRIPTION
0	No Coil
10EL	10 VDC, E-Coil, Dual Lead Wires
10ER	10 VDC, E-Coil, Deutsch
10ER/Z	10 VDC, E-Coil, Deutsch with Zener Diode
12EG	12 VDC, E-Coil, DIN 43650
12EJ	12 VDC, E-Coil, AMP Jr.
12EL	12 VDC, E-Coil, Dual Lead Wires, 18 inches long
12EL/36	12 VDC, E-Coil, Dual Lead Wires, 36 inches long
12EL/W/Z	12 VDC, E-Coil, Dual Lead Wires with WeatherPak and Zener Diode
12EL/Z	12 VDC, E-Coil, Dual Lead Wires with Zener Diode



CODE	DESCRIPTION
12ER	12 VDC, E-Coil, Deutsch
12ER/Z	12 VDC, E-Coil, Deutsch with Zener Diode
12EY	12 VDC, E-Coil, Metri-Pack 150
12EY/Z	12 VDC, E-Coil, Metri-Pack 150 with Zener Diode
20ER	20 VDC, E-Coil, Deutsch
24EG	24 VDC, E-Coil, DIN 43650
24EJ	24 VDC, E-Coil, AMP Jr.
24EL	24 VDC, E-Coil, Dual Lead Wires, 18 inches long
24EL/36	24 VDC, E-Coil, Dual Lead Wires, 36 inches long
24EL/W/Z	24 VDC, E-Coil, Dual Lead Wires with WeatherPak and Zener Diode
24ER	24 VDC, E-Coil, Deutsch
24ER/Z	24 VDC, E-Coil, Deutsch with Zener Diode
24EY	24 VDC, E-Coil, Metri-Pack 150
24EY/Z	24 VDC, E-Coil, Metri-Pack 150 with Zener Diode

M Position Sensor Termination

CODE	DESCRIPTION
BLANK	No Position Sensor
M3	Neutral Sense, M12-4P, Dual Output NC/NO
N3	Neutral Sense, DT04-4P, Dual Output NC/NO