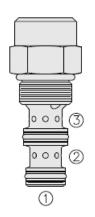


## **Overview**



### **Description**

The PD08-35 is a screw-in, cartridge style, pilot-operated, spool type, normally open, hydraulic directional valve.

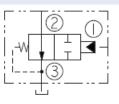
### **Operation**

In neutral position the valve allows flow from port 2 to 3. The spring bias chamber is internally vented to port 3. On remote pilot signal at port 1, the valve's spool shifts to block flow from port 2 to 3. Pressure on port 3 will directly (1:1) affect the pilot pressure required and must be added to the bias spring value.

### **Features**

- External vent-to-atmosphere.
- · Range of bias springs available.
- Sealed spool option for bias spring options 110.
- · Hardened spool and cage for long life.
- Industry common cavity.

## **Symbol**



## **Ratings**

#### Pressure Ratings

Pressure rating 241 bar (3500 psi)

Flow Ratings

Flow rating 8.9 lpm (5 gpm)

Maximum internal leakage 65 ml/min (4 in³/min) - Note: At 241 bar (3500 psi) 0 lpm (0 gpm) - Note: From port 1 to 2 with sealed spool

Temperature Ratings

Operating fluid temperature

-40 to 100 °C (-40 to 212 °F)

-26 to 204 °C (-15 to 400 °F)

-54 to 107 °C (-65 to 225 °F)

-40 to 100 °C (-40 to 212 °F)

-54 to 107 °C (-65 to 225 °F)

-54 to 107 °C (-65 to 225 °F)

-55 to 107 °C (-65 to 225 °F)

Storage temperature -40 to 70 °C (-40 to 160 °F) Ambient temperature -40 to 90 °C (-40 to 194 °F)

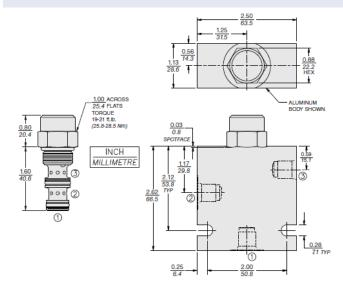
## **Properties**

Unit weight 0.10 kg (0.22 lb)
Internal wetted surface area 103 cm² (16.0 in²)

hydraforce.com 25SEP2024 16:37 PD08-35



# **Dimensions**



# **Installation Specifications**

Cavity VC08-3

Cartridge installation torque 25.8 to 28.5 N-m (19 to 21 ft-lb)

Maximum allowable torque 47.6 N-m (35 ft-lb)

Orientation restriction None


## Accessories

Seal kit SK08-3X-MM - Note: X = seal option

hydraforce.com 25SEP2024 16:37 PD08-35



## **Order Code**



### **Model Options**

### PD10-35-H-J-R

## **H Line Body**

CODE	DESCRIPTION
0	No Body
4T	Aluminum SAE 4
6T	Aluminum SAE 6
6TD	Ductile Iron SAE 6
8TD	Ductile Iron SAE 8
3B	Aluminum BSPP 3/8" (3)
3BD	Ductile Iron BSPP 3/8" (3)

### J Seal

CODE	DESCRIPTION
N	Buna-N
NS	Buna-N with a Sealed Spool
V	Fluorocarbon
VS	Fluorocarbon with a Sealed Spool
Р	Polyurethane
PS	Polyurethane with a Sealed Spool
U	PPDI Urethane
US	PPDI Urethane with a Sealed Spool

## R Spring

CODE	DESCRIPTION
20	20 psi Bias Spring
40	40 psi Bias Spring
60	60 psi Bias Spring
110	110 psi Bias Spring
170	170 psi Bias Spring

hydraforce.com 25SEP2024 16:37 PD08-35