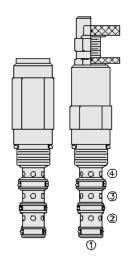


Overview



Description

The PS10-41X is a spool-type, direct-acting, adjustable, normally open, hydraulic sequence valve with external pilot and spring chamber drain.

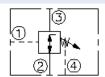
Operation

The PS10-41X is designed to block flow between port 2 and port 3 once a predetermined pilot pressure is attained in a circuit. The valve will remain shifted until the pressure in the circuit falls below the pressure setting or spring chamber pressure added to the valve exceeds pilot pressure.

Features

- · Adjustments cannot be backed out of the valve.
- · Adjustments prohibit springs from going solid.
- Optional spring ranges to 151.7 bar (2200 psi).
- · Hardened precision spool and cage for long life.
- · Industry-common size.

Symbol



Ratings

Pressure Ratings

Pressure rating 206.8 bar (3000 psi) - **Note**: Ports 1, 2, 3 68.9 bar (1000 psi) - **Note**: Port 4

Proof pressure 482.6 bar (7000 psi)
Burst pressure 965.3 bar (14000 psi)

Flow Ratings

Flow rating 37.8 lpm (10 gpm)

Maximum internal leakage 82 ml/min (5 in³/min) - Note: Max to 85% of pressure setting max to 85% of

nominal setting

Temperature Ratings

Operating fluid temperature -40 to 100 °C (-40 to 212 °F)
-26 to 204 °C (-15 to 400 °F)

- Note: With buna N seals
- Note: With fluorocarbon seals

-54 to 107 °C (-65 to 225 °F) - Note: With polyurethane seals with urethane

Storage temperature seals -40 to

Storage temperature -40 to 70 °C (-40 to 160 °F) Ambient temperature -40 to 70 °C (-40 to 160 °F)

Operating Parameters

Fluids Mineral based or synthetic hydraulic fluid with lubricating properties

Fluid viscosity range 7.4 to 420 cSt

Maximum operating contamination 20/18/14 per ISO 4406

level

Properties

Unit weight

0.28 kg (0.61 lb)

0.30 kg (0.67 lb)

0.32 kg (0.71 lb)

0.27 kg (0.60 lb)

- Note: PS10-41A

- Note: PS10-40B

- Note: PS10-41C PS10-41L

- Note: PS10-41F PS10-41H

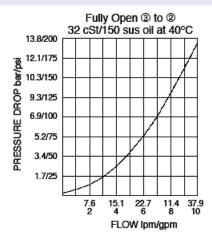
Internal wetted surface area 185 cm² (28.6 in²) - Note: PS10-41A PS10-41B PS10-41C PS10-41L

203 cm² (31.5 in²) - **Note**: PS10-41F PS10-41H

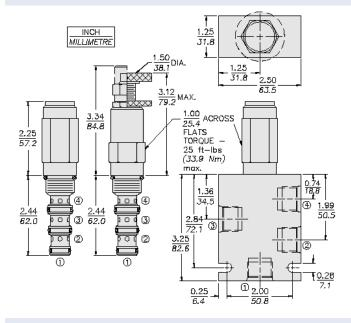
hydraforce.com 25SEP2024 16:38 PS10-41



Performance



Dimensions



Installation Specifications

Cavity VC10-4

H style plug torque 10.8 to 13.6 N-m (8 to 10 ft-lb) - Note: Max.)

Cartridge installation torque 32.5 to 35.3 N-m (24 to 26 ft-lb)

Orientation restriction None

Accessories

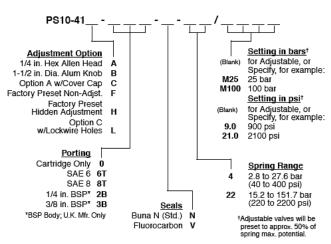
Seal kit SK10-4X-BMM - **Note**: X = n, v, P

SK10-4U-000

Order Code

hydraforce.com 25SEP2024 16:38 PS10-41





Model Options

PS10-41F-H-J-R/S

F Adjustment Option

CODE	DESCRIPTION
Α	1/4" Hex Allen Head
В	1-1/2" Diameter Aluminum Knob with Aluminum Lock Knob
С	1/4" Hex Allen Head with Cover Cap
F	Factory Preset Non-Adjustable
Н	Factory Preset Hidden Adjustment
L	1/4" Hex Allen Head with Cover Cap and Lockwire Holes

H Line Body

CODE	DESCRIPTION
0	No Body
6T	Aluminum SAE 6
8T	Aluminum SAE 8
6TD	Ductile Iron SAE 6

J Seal

CODE	DESCRIPTION
N	Buna-N
V	Fluorocarbon
Р	Polyurethane
U	PPDI Urethane

R Spring

CODE	DESCRIPTION
04	2.8 to 27.6 bar (40 to 400 psi) Spring Range
08	5.5 to 55.2 bar (80 to 800 psi) Spring Range
22	15.2 to 151.7 bar (220 to 2200 psi) Spring Range

S Setting

CODE	DESCRIPTION
MXXX	Spring Setting in XXX bar
XX	Spring Setting in XX psi (x 100)

hydraforce.com 25SEP2024 16:38 PS10-41