

# Logic element, pressure compensator with static load sense Common cavity, Size 10

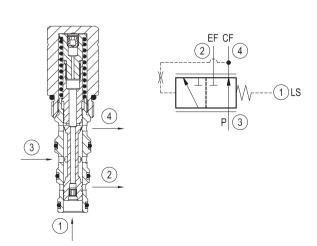
VRLA-10A-S 04.84.09.00.85 - Z

**RE 18321-86**Edition: 03.2016
Replaces: 01.2010



## Description

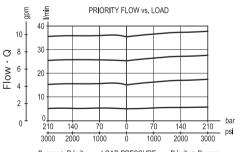
The valve delivers priority flow, from 0 to max. available, on demand to port 4, while compensating for load changes downstream. In neutral, all input flow at 3 is given to the priority port 4. Pressure at 4 is applied to the spool against a spring force so that increasing pressure causes increasing by-pass of input flow to port 2. Load sense pressure at port 1, obtained between the downstream control and the load, assists the spring, and moves the spool back toward supplying priority flow. Comparison between priority outlet and LS pressure seeks a constant differential pressure over the control valve. As load and flow control change, the priority flow is increased or decreased to satisfy the demand establishing that differential.



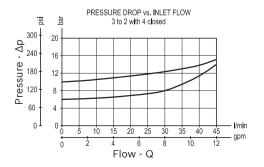
Technical data	
Max. operating pressure	350 bar (5000 psi)
Max. inlet flow	45 l/min. (12 gpm)
Max. priority flow	30 l/min. (8 gpm) for Z=05 version 40 l/min. (11 gpm) for Z=10 version
Fluid temperature range	-30 to 100 °C (-22 to 212 °F)
Installation torque	41 - 47 Nm (30 - 35 ft-lbs)
Weight	0.22 kg (0.49 lbs)
Cavity	CA-10A-4N (see data sheet 18325-70)
Lines bodies and standard assemblies	Please refer to section "Hydraulic integrated circuit" or consult factory
Seal kit <sup>1)</sup>	Code: RG10A4010530100
	material no: R901111373
Fluids	Mineral-based or synthetics with lubricating properties at viscosities of 10 to 500 mm <sup>2</sup> /s (cSt)
Recommended degree of fluid contamination	Nominal value max. 10µm (NAS 8) / ISO 4406 19/17/14
Installation	No restrictions
Other Technical Data	See data sheet 18350-50

<sup>1)</sup> Only external seals for 10 valves

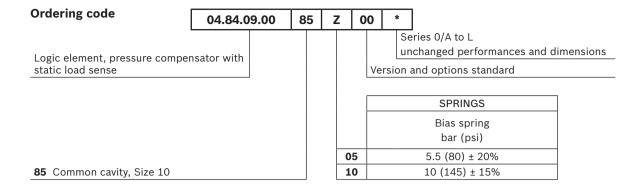
# **Characteristic curve**



 ${\tt Bypass > Priority} \longleftarrow {\tt LOAD\ PRESSURE} \longrightarrow {\tt Priority > Bypass}$ 



# VRLA-10A-S | Logic element, pressure compensator



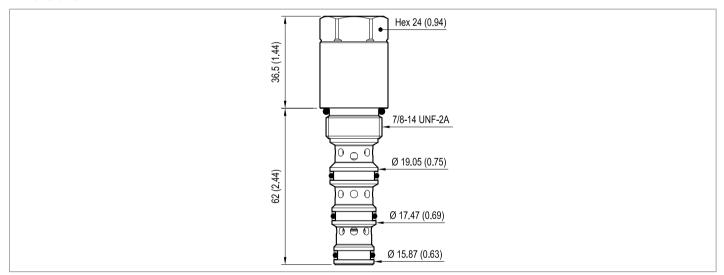
## **Preferred types**

2

Туре	Material number	Ty
048409008505000	R930001191	
048409008510000	R930001192	

Туре	Material number

#### **Dimensions**



### Bosch Rexroth Oil Control S.p.A.

Via Leonardo da Vinci 5 P.O. Box no. 5 41015 Nonantola – Modena, Italy Tel. +39 059 887 611 Fax +39 059 547 848 compact-hydraulics-cv@boschrexroth.com www.boschrexroth.com/compacthydraulics © This document, as well as the data, specifications and other information set forth in it, are the exclusive property of Bosch Rexroth Oil Control S.p.a.. It may not be reproduced or given to third parties without its consent. The data specified above only serve to describe the product. No statements concerning a certain condition or suitability for a certain application can be derived from our information. The information given does not release the user from the obligation of own judgment and verification. It must be remembered that our products are subject to a natural process of wear and aging. Subject to change.