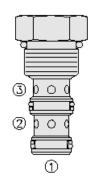


Overview



Description

A screw-in, cartridge style, fixed orifice, pressure compensated, bi-directional flow regulating valve (restrictive type). It is a spring biased bi-directional blocking poppet type valve.

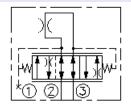
Operation

The FR10-32F maintains a constant flow rate regardless of pressure drops across the valve or flow direction from port 2 to 3 or from port 3 to 2. Port 1 should be blocked. **note:** it is intended for use with mineral based or synthetic hydraulic fluids with lubricating properties.

Features

- Hardened seat for long life and low leakage.
- Various adjustment options.
- · Excellent linearity and hysteresis.
- · Adjustable orifice.
- · Bi-directional.
- Industry-common cavity.

Symbol



Ratings

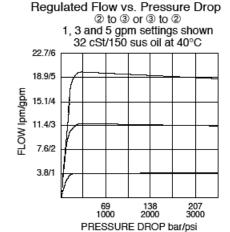
Pressure Ratings

Pressure rating 240 bar (3500 psi)

Flow Ratings

Flow setting 2.0 to 19.0 lpm (0.5 to 5.0 gpm)

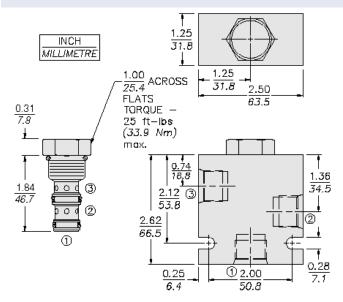
Performance



hydraforce.com 240CT2023 16:46 FR10-32F



Dimensions



Installation Specifications


Cavity VC10-3

Cartridge installation torque 240 N-m (25 ft-lb)

hydraforce.com 240CT2023 16:46 FR10-32F



Order Code



Model Options

FR10-32F-H-J-/T

F Adjustment Option

CODE	DESCRIPTION
F	Factory Preset Non- Adjustable

H Line Body

CODE	DESCRIPTION
0	No Body
6T	Aluminum SAE 6
8T	Aluminum SAE 8
6TD	Ductile Iron SAE 6
8TD	Ductile Iron SAE 8
3B	Aluminum BSPP 3/8" (3)
3BD	Ductile Iron BSPP 3/8" (3)

J Seal

CODE	DESCRIPTION
N	Buna-N
V	Fluorocarbon
Р	Polyurethane
U	PPDI Urethane

T Flow setting

CODE	DESCRIPTION
XX	Flow setting

hydraforce.com 240CT2023 16:46 FR10-32F