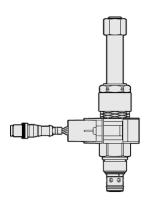


Overview



Symbol

Description

A solenoid-operated, 2 port, normally open, poppet-type, screw-in hydraulic cartridge valve, designed to function as a load holding or blocking valve in applications requiring low internal leakage. .

Operation

When de-energized, the HSV10-P23A allows flow from 2 to 1 and from 1 to 2. when energized, the valve closes, blocking flow from 2 to 1. In this mode, flow from 1 to 2 will be allowed after overcoming the solenoid force.

Features

- Integral position sensor indicates when valve is shifted.
- · Continuous-duty rated coil.
- · Hardened seat for long life and low leakage.
- · Optional coil voltages and terminations.
- · Efficient wet-armature construction.
- · Cartridges are voltage interchangeable.
- · Waterproof E-Coils rated up to IP69K.
- Unitized, molded coil design.
- 960 hour salt-spray rated solenoid tubes and coils.
- All HyPerformance products are tested to NFPA specification T2.6.1 and are tested at a verification level of 90% and an assurance of 99%.

Ratings

Pressure Ratings

350 bar (5075 psi) Pressure rating 690 bar (10000 psi) Proof pressure 1380 bar (20000 psi) Burst pressure

Flow Ratings

60.6 lpm (16 gpm) Flow rating

Maximum internal leakage 5 drops/min - Note: Max at 350 bar (5075 psi)

7.2 lpm (1.9 gpm) - Note: Typical flow (leakage) in transition at 345 bar (5000 psi). (see "Flow vs % Valve Shift" graph for flow in transition from valve close to valve open).

Other Ratings

- Note: Pull-in. Response times measured per NFPA/T3.5.30-2008 Response

*Inlet pressure at port 2 is 345 bar (5000 psi) *Valve oriented vertically and

purged of air

102 ms - Note: Drop-out. Response times measured per NFPA/T3.5.30-2008 *Inlet pressure at port 2 is 345 bar (5000 psi) *Valve oriented vertically and

purged of air

10.2 Vdc - Note: 12 Vdc coil Minimum pull-in voltage

Temp	erature	Ratings

Storage temperature

Ambient temperature

-40 to 100 °C (-40 to 212 °F) - Note: With buna N seals Operating fluid temperature - Note: With fluorocarbon seals *See Position

-26 to 204 °C (-15 to 400 °F) sensor operating temperature*

-54 to 107 °C (-65 to 225 °F)

sensor operating temperature*

-40 to 70 °C (-40 to 160 °F)

-40 to 70 °C (-40 to 160 °F)

Position sensor operating

-40 to 110 °C (-40 to 230 °F)

Note: Sensor element operating temperature

- Note: With urethane seals *See Position

limits the operating temperature of the entire assembly temperature

HSV10-P23A 24OCT2023 16:48 hydraforce.com

SOLENOID CARTRIDGE VALVE POPPET, 2 PORT, NORMALLY OPEN WITH INTEGRAL POSITION SENSOR





Operating Parameters

Fluids Mineral based or synthetic hydraulic fluid with lubricating properties

Fluid viscosity range 7.4 to 420 cSt

Maximum operating contamination 18/16/13 per ISO 4406

level

Position Sensor Specifications

Electrical Parameters

Supply voltage 9 to 32 Vdc - Note: Vcc

Output voltage with target present Vcc

Output clamp current 40 to 65 mA - Note: For Vcc up to 32 Vdc

Ratings

ESD ±8 kV - Note: Air discharge

EMI 30 V/m - Note: From 400 MHz to 2 GHz

IP rating IP67

Vibration 10 G - Note: 10 to 2000 Hz sinosudial

Mechanical shock 50 G - Note: 11 ms, half-wave sinosudial

Position sensor operating -40 to 110 °C (-40 to 230 °F) - Note: Sensor element operating temperature

temperature limits the operating temperature of the entire assembly

Properties

Connector Deutsch DT04-4P - Note: Option N3 (dual output)

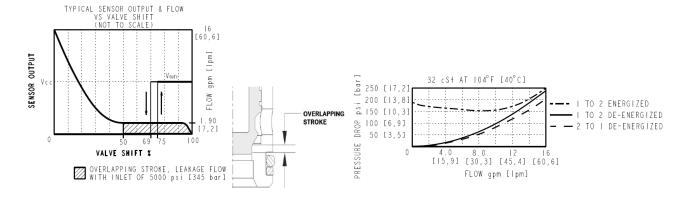
M12 - Note: Option M3 (dual output)

Properties

Unit weight 0.54 kg (1.2 lb) - Note: Cartridge (HSV10-P23A with M12 connector)

Internal wetted surface area 293 cm² (45.4 in²)

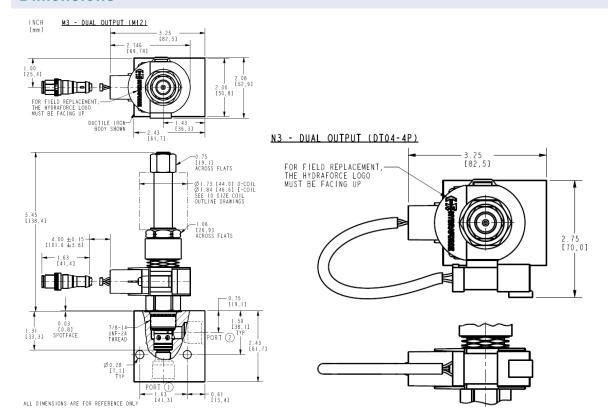
Performance



hydraforce.com 240CT2023 16:48 HSV10-P23A

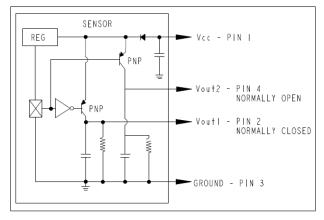


Dimensions

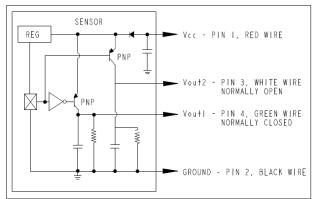


Wiring Diagrams

M3 SENSOR WIRING DIAGRAM



N3 SENSOR WIRING DIAGRAM



Installation Specifications

Cavity HVC10-2

Cartridge installation torque 101.7 to 115.2 N-m (75 to 85 ft-lb) - Note: Steel/ductile iron cavity

Coil nut torque 5.8 to 9.5 N-m (5 to 7 ft-lb)

Orientation restriction None

Accessories

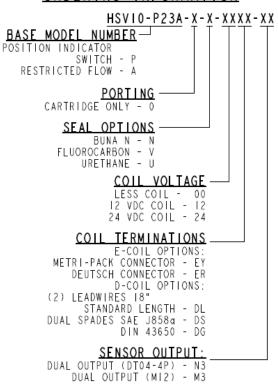
Seal kit SK10-2X-T - Note: X = Seal option

Order Code

hydraforce.com 240CT2023 16:48 HSV10-P23A



ORDERING INFORMATION



Model Options

HSV10-P23AE-H-J-L-M

E Manual Override

CODE	DESCRIPTION
BLANK	NONE
K	Momentary Push Override, Knob
Р	Momentary Push Override, Button

H Line Body

CODE	DESCRIPTION
0	No Body

J Seal

CODE	DESCRIPTION
N	Buna-N
V	Fluorocarbon
U	PPDI Urethane

L Coil

CODE	DESCRIPTION
0	No Coil
10EL	10 VDC, E-Coil, Dual Lead Wires
10ER	10 VDC, E-Coil, Deutsch
10ER/Z	10 VDC, E-Coil, Deutsch with Zener Diode
12EG	12 VDC, E-Coil, DIN 43650
12EJ	12 VDC, E-Coil, AMP Jr.
12EL	12 VDC, E-Coil, Dual Lead Wires, 18 inches long
12EL/36	12 VDC, E-Coil, Dual Lead Wires, 36 inches long

SOLENOID CARTRIDGE VALVE POPPET, 2 PORT, NORMALLY OPEN WITH INTEGRAL POSITION SENSOR $\,$



CODE	DESCRIPTION
12EL/W/Z	12 VDC, E-Coil, Dual Lead Wires with WeatherPak and Zener Diode
12EL/Z	12 VDC, E-Coil, Dual Lead Wires with Zener Diode
12ER	12 VDC, E-Coil, Deutsch
12ER/Z	12 VDC, E-Coil, Deutsch with Zener Diode
12EY	12 VDC, E-Coil, Metri-Pack 150
12EY/Z	12 VDC, E-Coil, Metri-Pack 150 with Zener Diode
20ER	20 VDC, E-Coil, Deutsch
24EG	24 VDC, E-Coil, DIN 43650
24EJ	24 VDC, E-Coil, AMP Jr.
24EL	24 VDC, E-Coil, Dual Lead Wires, 18 inches long
24EL/36	24 VDC, E-Coil, Dual Lead Wires, 36 inches long
24EL/W/Z	24 VDC, E-Coil, Dual Lead Wires with WeatherPak and Zener Diode
24ER	24 VDC, E-Coil, Deutsch
24ER/Z	24 VDC, E-Coil, Deutsch with Zener Diode
24EY	24 VDC, E-Coil, Metri-Pack 150
24EY/Z	24 VDC, E-Coil, Metri-Pack 150 with Zener Diode

M Position Sensor Termination

CODE	DESCRIPTION
BLANK	No Position Sensor
M3	Neutral Sense, M12-4P, Dual Output NC/NO
N3	Neutral Sense, DT04-4P, Dual Output NC/NO

hydraforce.com 240CT2023 16:48 HSV10-P23A