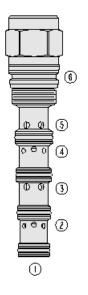


## **Overview**



#### **Description**

The PE16-S67H is a screw-in, cartridge style, proportional, spring centered spool, pilot operated hydraulic directional valve.

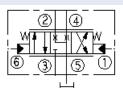
#### **Operation**

In neutral position inlet port 3 is blocked and ports 2, 4 and 5 are communicating with each other. On remote pilot signal at port 1 the valve's spool shifts proportionally to the applied pilot pressure to allow flow from port 3 to port 4, thru a load, such as hydraulic cylinder or motor, and then from port 2 to port 5 and to tank. On remote pilot signal at port 6 the valve's spool shifts proportionally to the applied pressure in opposite direction thus reversing the flow direction. The valve's spool is symmetrical providing meter-in and meter-out control.

#### **Features**

- · Hardened spool and cage for long life.
- · Cost-effective cavity.
- Excellent metering characteristics.
- · Good Linearity.

### **Symbol**



# **Ratings**

#### Pressure Ratings

Pressure rating 345 bar (5000 psi) - Note: Port 3 - Note: Ports 2, 4 27.6 bar (400 psi) - Note: Ports 1, 6

Flow Ratings

Flow rating 90.85 lpm (24 gpm)

Maximum internal leakage 590 ml/min (36 in³/min) - Note: At 207 bar (3000 psi)

Temperature Ratings

Operating fluid temperature -40 to 100 °C (-40 to 212 °F) - Note: With buna N seals -26 to 204 °C (-15 to 400 °F) - Note: With viton seals

-54 to 107 °C (-65 to 225 °F)

- Note: With polyurethane seals

Storage temperature -40 to 70 °C (-40 to 160 °F) Ambient temperature -54 to 90 °C (-40 to 194 °F)

# **Operating Parameters**

Fluids Mineral based or synthetic hydraulic fluid with lubricating properties

Fluid viscosity range 7.4 to 420 cSt

Maximum operating contamination 18/16/13 per ISO 4406

level

## **Properties**

Displacement per stroke 0.71 cm³ (0.043 in³) - Note: per stroke direction

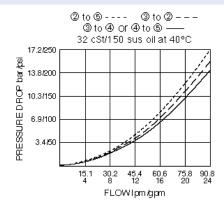
Orifice diameter 0.79 mm (0.031 in) - **Note:** Between ports 2-4 and 5 in neutral position Unit weight 0.77 kg (1.7 lb)

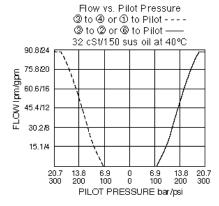
Unit weight 0.77 kg (1.7 lb)
Internal wetted surface area 586 cm² (90.8 in²)

hydraforce.com 240CT2023 16:46 PE16-S67H

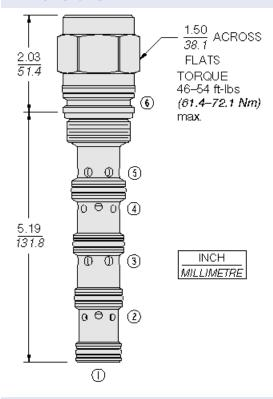


### **Performance**





### **Dimensions**



# **Installation Specifications**

Cavity VC16-S6

Cartridge installation torque 62.4 to 73.2 N-m (46 to 54 ft-lb)

Orientation restriction None

hydraforce.com 240CT2023 16:46 PE16-S67H




## **Accessories**

Seal kit

SK16-S6X-BMMMM

- Note: X = seal option

# **Order Code**



## **Model Options**

PE16-S67H-H-J

## **H Line Body**

CODE	DESCRIPTION
0	No Body

### J Seal

CODE	DESCRIPTION
N	Buna-N
V	Fluorocarbon
Р	Polyurethane
U	PPDI Urethane

hydraforce.com 240CT2023 16:46 PE16-S67H