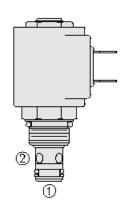


Overview



Description

A solenoid-operated, 2 way, normally closed, direct-acting, spool-type, screw in hydraulic cartridge valve, designed to operate as a bidirectional blocking valve.

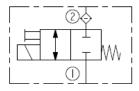
Operation

When de-energized, the sv58-24xx blocks flow in both directions. When energized, the cartridge spool shifts to open the bidirectional flow path.

Features

- · Bidirectional flow path
- Manual override option
- · Screen option
- Continuous-duty rated coil
- · Hardened precision spool and cage for long life
- Both ports may be fully pressurized
- · Efficient wet-armature construction
- Optional waterproof E-Coils rated up to IP69K
- Industry common cavity

Symbol



Ratings

Pressure Ratings

Pressure rating 345 bar (5000 psi)

Flow Ratings

Flow rating See performance chart

Maximum internal leakage 82 ml/min (5 in³/min) - Note: Maximum at 207 bar (3000 psi)

Temperature Ratings

Operating fluid temperature
-40 to 100 °C (-40 to 212 °F)
-26 to 204 °C (-15 to 400 °F)
-54 to 107 °C (-65 to 225 °F)

-40 to 100 °C (-40 to 212 °F)
-54 to 107 °C (-65 to 225 °F)

-50 to 100 °C (-40 to 212 °F)
-50 to 200 °C (-40 to 212 °F)
-50 to

Storage temperature -40 to 70 °C (-40 to 160 °F)

Ambient temperature -40 to 90 °C (-40 to 194 °F)

Operating Parameters

Fluids Mineral based or synthetic hydraulic fluid with lubricating properties.

Fluid viscosity range 7.4 to 420 cSt

Maximum operating contamination 20/18/14 Per ISO 4406

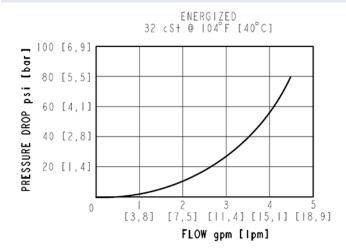
level

Properties

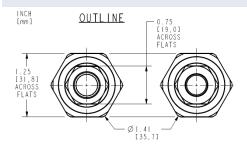
Unit weight 0.172 kg (0.38 lb) - **Note:** SV58-24S 0.186 kg (0.41 lb) - **Note:** SV58-24M(S)

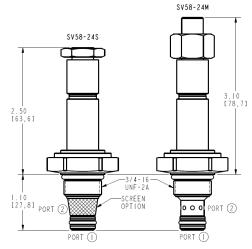


Performance



Dimensions





ALL DIMENSIONS ARE FOR REFERENCE ONLY

Installation Specifications

Cavity VC08-2

Cartridge installation torque 25.8 to 28.5 N-m (19 to 21 ft-lb)

Coil nut torque 6.8 to 9.5 N-m (5 to 7 ft-lb)

Orientation restriction None

Accessories

Seal kit SK58-2X-M - Note: X = Seal option

Order Code



ORDERING INFORMATION SV58-24XX-0-X-00 BASE MODEL NUMBER → OVERRIDE OPTION -NONE - BLANK MANUAL OVERRIDE - M OPTION -NONE - BLÄNK SCREEN -PORT ING CARTRIDGE ONLY - 0 SEAL OPTIONS BUNA N - N FLUOROCARBON - V POLYURETHANE - P COIL VOLTAGE LESS COIL - 00

Model Options

SV58-24EG-H-J-L

E Manual Override

CODE	DESCRIPTION
BLANK	NONE
М	Two Position Override, Red Knurled Knob

G Screen

CODE	DESCRIPTION
BLANK	NONE
S	100 Mesh Screen

H Line Body

CODE	DESCRIPTION
0	No Body
4T	Aluminum SAE 4
6T	Aluminum SAE 6
8T	Aluminum SAE 8
6TD	Ductile Iron SAE 6
8TD	Ductile Iron SAE 8
2B	Aluminum BSPP 1/4" (2)
3B	Aluminum BSPP 3/8" (3)
3BD	Ductile Iron BSPP 3/8" (3)

J Seal

CODE	DESCRIPTION
N	Buna-N
V	Fluorocarbon
Р	Polyurethane

L Coil

CODE	DESCRIPTION
0	No Coil



CODE	DESCRIPTION
10DG	10 VDC, D-Coil, DIN 43650
10DL	10 VDC, D-Coil, Dual Lead Wires
10DR/D	10 VDC, D-Coil, Deutsch with Diode
10DS	10 VDC, D-Coil, Dual Spade
10EL	10 VDC, E-Coil, Dual Lead Wires
10ER	10 VDC, E-Coil, Deutsch
10ER/Z	10 VDC, E-Coil, Deutsch with Zener Diode
12DG	12 VDC, D-Coil, DIN 43650
12DL	12 VDC, D-Coil, Dual Lead Wires, 18 inches long
12DL/36	12 VDC, D-Coil, Dual Lead Wires, 36 inches long
12DL/W	12 VDC, D-Coil, Dual Lead Wires with Weatherpak
12DL/W/D	12 VDC, D-Coil, Dual Lead Wires with Weatherpak with Diode
12DR	12 VDC, D-Coil, Deutsch
12DR/D	12 VDC, D-Coil, Deutsch with Diode
12DR/Z	12 VDC, D-Coil, Deutsch with Zener Diode
12DS	12 VDC, D-Coil, Dual Spade
12EG	12 VDC, E-Coil, DIN 43650
12EJ	12 VDC, E-Coil, AMP Jr.
12EL	12 VDC, E-Coil, Dual Lead Wires, 18 inches long
12EL/36	12 VDC, E-Coil, Dual Lead Wires, 36 inches long
	12 VDC, E-Coil, Dual Lead Wires with WeatherPak and Zener
12EL/W/Z	Diode
12EL/Z	12 VDC, E-Coil, Dual Lead Wires with Zener Diode
12ER	12 VDC, E-Coil, Deutsch
12ER/Z	12 VDC, E-Coil, Deutsch with Zener Diode
12EY	12 VDC, E-Coil, Metri-Pack 150
12EY/Z	12 VDC, E-Coil, Metri-Pack 150 with Zener Diode
20DR/D	20 VDC, D-Coil, Deutsch with Diode
20DS	20 VDC, D-Coil, Dual Spade
20ER	20 VDC, E-Coil, Deutsch
24AG	24 VDC, D-Coil, DIN 43650
24AP	24 VDC, D-Coil, 1/2" Conduit and Dual Lead Wires
24DG	24 VDC, D-Coil, DIN 43650
24DL	24 VDC, D-Coil, Dual Lead Wires
24DL/W	24 VDC, D-Coil, Dual Lead Wires with Weatherpak
24DL/W/D	24 VDC, D-Coil, Dual Lead Wires with Weatherpak with Diode
24DP	24 VDC, D-Coil, 1/2" Conduit and Dual Lead Wires
24DR	24 VDC, D-Coil, Deutsch
24DR/D	24 VDC, D-Coil, Deutsch with Diode
24DS	24 VDC, D-Coil, Dual Spade
24EG	24 VDC, E-Coil, DIN 43650
24EJ	24 VDC, E-Coil, AMP Jr.
24EL	24 VDC, E-Coil, Dual Lead Wires, 18 inches long
24EL/36	24 VDC, E-Coil, Dual Lead Wires, 36 inches long



CODE	DESCRIPTION
24EL/W/Z	24 VDC, E-Coil, Dual Lead Wires with WeatherPak and Zener Diode
24ER	24 VDC, E-Coil, Deutsch
24ER/Z	24 VDC, E-Coil, Deutsch with Zener Diode
24EY	24 VDC, E-Coil, Metri-Pack 150
24EY/Z	24 VDC, E-Coil, Metri-Pack 150 with Zener Diode
36DS	36 VDC, D-Coil, Dual Spade
115AG	115 VAC, D-Coil, DIN 43650
115AP	115 VAC, D-Coil, 1/2" Conduit and Dual Lead Wires
230AG	230 VAC, D-Coil, DIN 43650
230AP	230 VAC, D-Coil, 1/2" Conduit and Dual Lead Wires