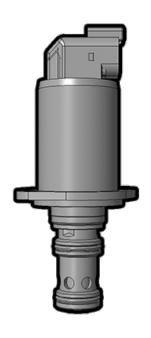


Overview



Description

The TS90-SG34 is a drop-in pilot operated (two stage), spool type hydraulic relief valve with pilot flow vented at port 3. It is a 3rd generation hydraforce drop-in, flange mounted cartridge type valve for use with mineral based or synthetic (with lubricating properties) hydraulic fluids. The coil is an integral part of the valve and is not serviceable. the regulated pressure is inversely proportional to the input electrical current.

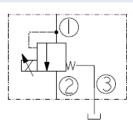
Operation

TS90-SG34 is a spring biased valve that blocks flow from port 1 to port 2 until sufficient pressure is present at port 1 to open the valve by overcoming the preset induced by pilot spring force. With no current applied, the valve will relieve at the maximum pressure setting. Applying current to the coil decreases the induced spring force, thereby reducing the valve setting, port 3 provides drain of pilot flow to the tank.

Features

- Economical drop-in style.
- · Optional lock-down flange.
- · Several push-on termination options.
- Integral waterproof coil standard, IP69K, 960 hour salt spray per ASTM B117.

Symbol



Ratings

Pressure Ratings

Pressure rating 40 bar (580 psi) - Note: inlet

Proof pressure 241 bar (3500 psi) - Note: Ports 1 and 2 54 bar (780 psi) - Note: Port 3

Burst pressure 310 bar (4500 psi) - **Note**: Ports 1 and 2 262 bar (3800 psi) - **Note**: Port 4

Control pressure at zero current 35 bar (508 psi)

Flow Ratings

Flow rating 80 lpm (21 gpm)

Maximum internal leakage 45 ml/min (2.74 in³/min) - Note: Combined from port 2 and 3 to 1 st 85% of

crack pressure

Hysteresis 7 %

Other Ratings

Cycle life 1 million cycles

Environmental rating IP69k

Corrosion protection 960 hour salt spray per ASTM B117

Temperature Ratings

Ambient temperature

Operating fluid temperature -20 to 120 °C (-4 to 248 °F) - Note: With HNBR seals - Note: With fluorocarbon seals

-40 to 80 °C (-40 to 176 °F)

Storage temperature -40 to 70 °C (-40 to 158 °F) - **Note**: With fluorocarbon sea

hydraforce.com 240CT2023 16:47 TS90-SG34

PRESSURE RELIEVING DROP-IN VALVE



Operating Parameters

Fluids Mineral based or synthetic hydraulic fluid with lubricating properties

Fluid viscosity range 7.4 to 420 cSt

Maximum operating contamination 18/16/13 per ISO 4406

level

Properties

Unit weight 0.30 kg (0.67 lb) Internal wetted surface area 232 cm² (35.9 in²)

Electrical Parameters

Maximum control current 1.05 A - **Note**: S12 Coil (12 V) 0.525 A - **Note**: S24 Coil (24 V)

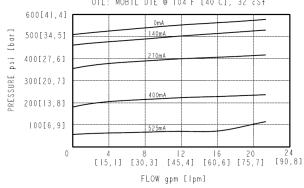
Dither PWM frequency 150 Hz

Coil resistance 7.28 ohm - Note: 12 V coil 29.54 ohm - Note: 24 V coil Valve inductance 88 mH - Note: Coil 12 V

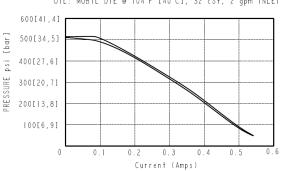
357 mH - **Note**: Coil 24 V

Performance

RELIEVING PRESSURE VS FLOW CHARACTERISTIC AT VARIOUS CONTROL CURRENTS (20V) OIL: MOBIL DTE @ 104°F [40°C], 32 cSt



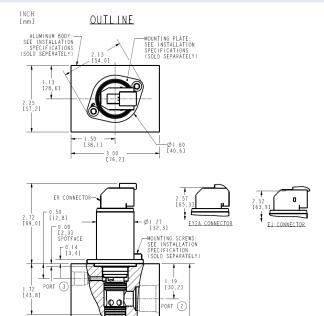
RELIEVING PRESSURE VS CURRENT CHARACTERISTIC (20V) OIL: MOBIL DTE @ 104°F [40°C], 32 cSt, 2 gpm INLET



hydraforce.com 240CT2023 16:47 TS90-SG34



Dimensions



ALL DIMENSIONS ARE FOR REFERENCE ONLY.

Installation Specifications

PORT (

VC-G041 Cavity

Flange mounted Installation type

Orientation restriction None

3 to 4 N-m (2.2 to 3.0 ft-lb) Mounting screw torque

For retro-fitting into older drop-in cavities and other mounting options, see "Mounting-options-for-G3-valves" technical reference Note

Accessories

HF P/N 4595096 Mounting plate

M5 x 0.8 x 12 mm long, HF P/N: 4002609 (sold separately) Mounting screw


SK-G041-X - Note: X=seal option Seal kit

HF P/N: 4611110 Ported test body

TS90-SG34 24OCT2023 16:47 hydraforce.com



Order Code



Model Options

TS90-SG34-H-J-KL

H Line Body

CODE	DESCRIPTION
0	No Body
10T	Aluminum SAE 10

J Seal

CODE	DESCRIPTION
G	HNBR (Hydrogenated Nitrile Butadiene Rubber)
V	Fluorocarbon

K Coil Voltage

CODE	DESCRIPTION
10	10 VDC
12	12 VDC
14	14 VDC
20	20 VDC
24	24 VDC
28	28 VDC

L Coil Termination

CODE	DESCRIPTION
EJ	E-Coil, AMP Jr.
ER	E-Coil, Deutsch
EY2A	E-Coil, Metri-Pack 150.2

hydraforce.com 240CT2023 16:47 TS90-SG34